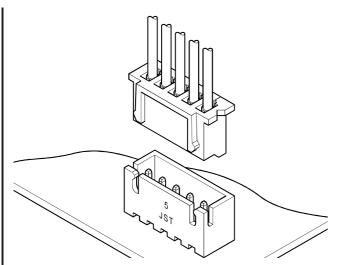


CONNECTOR





2.5mm pitch/Disconnectable Crimp style connectors



The XH connector was developed based on the high reliability and versatility of our NH series connectors. The connector is very small with a mounting height of 9.8mm.

- Original folded beam contact
- Box-shaped shrouded header
- Header with a boss
- Interchangeability
- Conforming to the HA terminal

Specifications -

• Current rating: 3A AC, DC (AWG #22)

• Voltage rating: 250V AC, DC

• Temperature range: -25°C to +85°C

(including temperature rise in applying

electrical current)

• Contact resistance: Initial value/ 10 mΩ max.

After environmental tests/ 20 m Ω max.

• Insulation resistance: 1,000 M Ω min. • Withstanding voltage: 1,000 V AC/minute

• Applicable wire: AWG #30 to #22

• Applicable PC board thickness: 1.6 mm

- * Refer to "General Instruction and Notice when using Terminals and Connectors" at the end of this catalog.
- * Contact JST for details.
- * Compliant with RoHS.

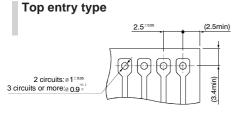
Standards -

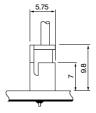
Recognized E60389

Certified LR20812

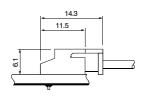
△ J50014297

Through-hole type (viewed from soldering side)

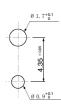




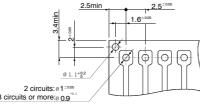
Side entry type 2.5^{±0.0} 0 0

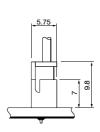


Top entry type with a boss (Single circuit)



(2 circuits or more)

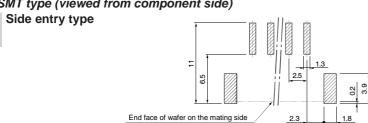




Note: 1. Tolerances are non-cumulative: ±0.05mm for all centers.

2. Hole dimensions differ according to the type of PC board and piercing method. If PC boards made of hard material are used, the hole dimensions should be larger. The dimensions above should serve as a guideline. Contact JST for details.

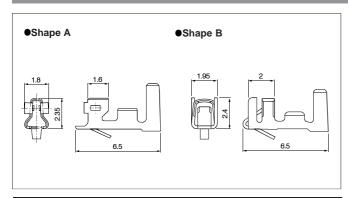
SMT type (viewed from component side)



Note: 1. Tolerances are non-cumulative: ±0.05mm for all centers.

2. The dimensions above should serve as a guideline. Contact JST for details.

Contact



Contact	Crimping		Applicator	
Contact	machine	Crimp applicator	Dies	Crimp applicator with dies
		MKS-L	MK/SXH-001-06N	APLMK SXH001-06N
SXH-001T-P0.6N	AP-K2N	*MKS-SC	SC/SXH-001-06N	APLSC SXH001-06N
SXH-001T-P0.6	AP-NZIN	MKS-L	MK/SXH-001-06	APLMK SXH001-06
3AH-0011-P0.6		*MKS-SC	SC/SXH-001-06	APLSC SXH001-06

Note: *Strip-crimp applicator

Ma dal Nia	06	Applical	ble Wire	Insulation O.D	Q'ty /
Model No.	Shape	mm ²	AWG#	(mm)	reel
SXH-001T-P0.6N	Α	0.13~0.33	26~22	1.3~1.9	5,000
SXH-001T-P0.6	В	0.08~0.33	28~22	0.9~1.9	8.000
SXH-002T-P0.6	٥	0.05~0.13	30~26	0.9~1.3	0,000

Material and Finish

Phosphor bronze, tin-plated (reflow treatment)

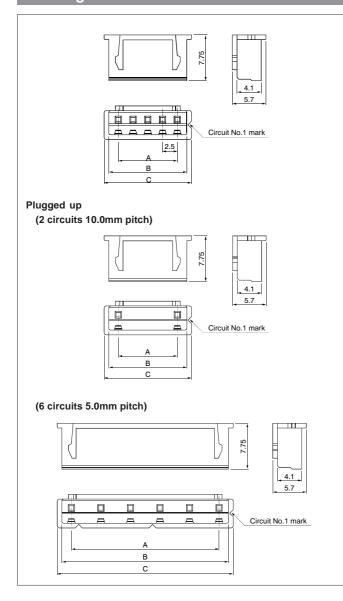
RoHS compliance

Note:

- 1. Contact JST if you require gold-plated contacts or contacts made of brass.
- 2. Contact JST also if you require shielded wires, thin wires or other special wires.
- 3. SXH-001T-P0.6N is low-insertion force type contact, for easier insertion/ withdrawal, which would be less resistant to the vibration.

Contact	Crimping		Applicator	
	machine	Crimp applicator	Dies	Crimp applicator with dies
SXH-002T-P0.6	AP-K2N	MKS-L	MK/SXH-002-06	APLMK SXH002-06
3AH-0021-P0.0	AP-NZIN	*MKS-SC	SC/SXH-002-06	APLSC SXH002-06

Housing



Circuits	Model No.	D	imensions (m	nm)	Ohi / box
Circuits	wodel No.	Α	В	С	Q'ty / bag
1	XHP-1	-	3.2	4.8	1,000
2	XHP-2	2.5	5.7	7.3	1,000
2	XHP-2(10.0)-U	10.0	13.2	14.8	1,000
3	XHP-3	5.0	8.2	9.8	1,000
4	XHP-4	7.5	10.7	12.3	1,000
5	XHP-5	10.0	13.2	14.8	1,000
6	XHP-6	12.5	15.7	17.3	1,000
6	XHP-6(5.0)-U	25.0	28.2	29.8	1,000
7	XHP-7	15.0	18.2	19.8	1,000
8	XHP-8	17.5	20.7	22.3	1,000
9	XHP-9	20.0	23.2	24.8	1,000
10	XHP-10	22.5	25.7	27.3	1,000
11	XHP-11	25.0	28.2	29.8	1,000
12	XHP-12	27.5	30.7	32.3	1,000
13	XHP-13	30.0	33.2	34.8	1,000
14	XHP-14	32.5	35.7	37.3	1,000
15	XHP-15	35.0	38.2	39.8	1,000
16	XHP-16	37.5	40.7	42.3	1,000
20	XHP-20	47.5	50.7	52.3	500

Material PA 6, UL94V-0, natural (white)

RoHS compliance

- XHP-2(10.0)-U is 2 circuits 10.0mm pitch plugged up. Not UL/CSA/TU V approved.
 XHP-6(5.0)-U is 6 circuits 5.0mm pitch plugged up.
- Not UL/CSA/TU"V approved.
- <For reference> As the color identification, the following alphabet shall be put in the underlined part. For availability, delivery and minimum order quantity, contact
 - XHP-1-00

(blank)...natural (white)

BK...black R...red E...blue Y...yellow L...lemon yellow M...green D...orange N...brown FY...vivid yellow

<Plugged up type>

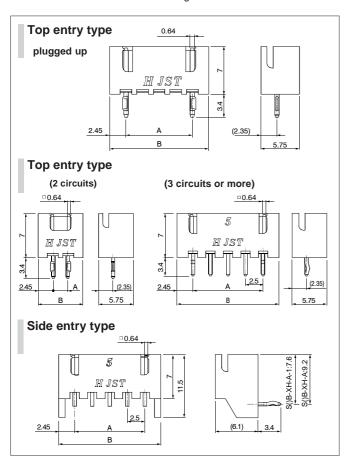
XHP-2(10.0)-U-00

(blank)...natural (white)

R...red E...blue

Through-hole type shrouded header

The shrouded headers are interchangeable with those of the NR and NRD insulation displacement connectors, and JQ board-to-board connectors.



Circuits		Model No.		Dimensio	Dimensions (mm)		Q'ty / box	
	Top entry type	Side e	ntry type	Α	В	Top entry type	Side entry type	
2	B2B-XH-A	S2B-XH-A-1	S2B-XH-A	2.5	7.4	1,000	1,000	
2	B2(10.0)B-XH-A-U	-	-	10.0	14.9	1,000	-	
3	B3B-XH-A	S3B-XH-A-1	S3B-XH-A	5.0	9.9	1,000	1,000	
4	B4B-XH-A	S4B-XH-A-1	S4B-XH-A	7.5	12.4	500	500	
5	B5B-XH-A	S5B-XH-A-1	S5B-XH-A	10.0	14.9	500	500	
6	B6B-XH-A	S6B-XH-A-1	S6B-XH-A	12.5	17.4	500	500	
7	B7B-XH-A	S7B-XH-A-1	S7B-XH-A	15.0	19.9	500	250	
8	B8B-XH-A	S8B-XH-A-1	S8B-XH-A	17.5	22.4	250	250	
9	B9B-XH-A	S9B-XH-A-1	S9B-XH-A	20.0	24.9	250	250	
10	B10B-XH-A	S10B-XH-A-1	S10B-XH-A	22.5	27.4	250	250	
11	B11B-XH-A	S11B-XH-A-1	S11B-XH-A	25.0	29.9	250	250	
12	B12B-XH-A	S12B-XH-A-1	S12B-XH-A	27.5	32.4	250	200	
13	B13B-XH-A	S13B-XH-A-1	S13B-XH-A	30.0	34.9	250	200	
14	B14B-XH-A	S14B-XH-A-1	S14B-XH-A	32.5	37.4	250	200	
15	B15B-XH-A	S15B-XH-A-1	S15B-XH-A	35.0	39.9	250	100	
16	B16B-XH-A	_	S16B-XH-A	37.5	42.4	200	100	
20	B20B-XH-A	ı	_	47.5	52.4	100	-	

Material and Finish

Post: Brass, copper-undercoated, tin-plated (reflow treatment) Wafer: PA 66, UL94V-0, natural (white)

RoHS compliance This product displays (LF)(SN) on a label. Note: B2(10.0)B-XH-A-U is 2 circuits 10.0mm pitch plugged up. Not UL/CSA/TÜV approved.

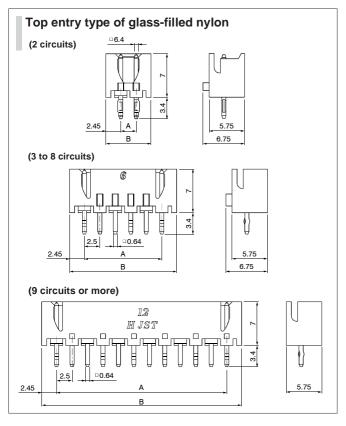
<For reference> As the color identification, the following alphabet shall be put in the underlined part. For availability, delivery and minimum order quantity, contact JST.

ex. S3B-XH-A(-1)-00

(blank)...natural (white)

BK...black R...red E...blue Y...yellow L...lemon yellow M...green D...orange N...brown FY...vivid yellow

Through-hole type shrouded header



Circuits	Model No.	Dimensi	Oltra / In a m	
Circuits	Model No.	A	В	Q'ty / bag
2	B2B-XH-2	2.5	7.4	1,000
3	B3B-XH-2	5.0	9.9	1,000
4	B4B-XH-2	7.5	12.4	500
5	B5B-XH-2	10.0	14.9	500
6	B6B-XH-2	12.5	17.4	500
7	B7B-XH-2	15.0	19.9	500
8	B8B-XH-2	17.5	22.4	250
9	B9B-XH-2	20.0	24.9	250
10	B10B-XH-2	22.5	27.4	250
11	B11B-XH-2	25.0	29.9	250
12	B12B-XH-2	27.5	32.4	250
13	B13B-XH-2	30.0	34.9	250
14	B14B-XH-2	32.5	37.4	250
15	B15B-XH-2	35.0	39.9	250

Material and Finish

Post: Brass, copper-undercoated, tin-plated (reflow treatment) Wafer: Glass-filled PA 66, UL94V-0, natural (ivory)

RoHS compliance This product displays (LF)(SN) on a label.

<For reference> As the color identification,

the following alphabet shall be put in the underlined part. For availability, delivery and minimum order quantity, contact JST.

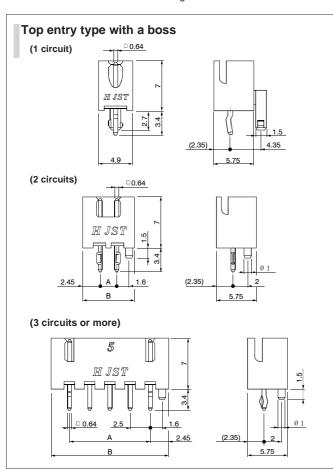
ex. **B2B-XH-2-oo**

(blank)...natural (ivory)

C...black R...red E...blue Y...yellow M...green

Through-hole type shrouded header

The shrouded headers are interchangeable with those of the NR and NRD insulation displacement connectors, and JQ board-to-board connectors.



Circuits	Madal Na	Dimensi	Q'ty /	
Circuits	Model No.	А	B -	bóx
1	*B1B-XH-AM	-	-	1,000
2	B2B-XH-AM	2.5	7.4	1,000
3	B3B-XH-AM	5.0	9.9	1,000
4	B4B-XH-AM	7.5	12.4	500
5	B5B-XH-AM	10.0	14.9	500
6	B6B-XH-AM	12.5	17.4	500
7	B7B-XH-AM	15.0	19.9	500
8	B8B-XH-AM	17.5	22.4	250
9	B9B-XH-AM	20.0	24.9	250
10	B10B-XH-AM	22.5	27.4	250
12	B12B-XH-AM	27.5	32.4	250

Post: Brass, copper-undercoated, tin-plated (reflow treatment) Wafer: PA 66, UL94V-0, natural (white)

RoHS compliance This product displays (LF)(SN) on a label. Note: *Marked product is not UL/CSA/TÜV approved.

<For reference>

For reference> As the color identification, the following alphabet shall be put in the underlined part.

For availability, delivery and minimum order quantity, contact JST.

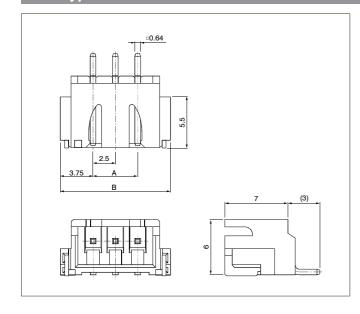
B1B-XH-AM-oo

(blank)...natural (white)

BK...black R...red E...blue Y...yellow L...lemon yellow

M...green

SMT type shrouded header



01 11		Dimensions (mm)		Q'ty /
Circuits	Model No.	А	В	reel
3	S3B-XH-SM4-TB	5.0	12.5	500
4	S4B-XH-SM4-TB	7.5	15.0	500
6	S6B-XH-SM4-TB	12.5	20.0	500

Material and Finish

Post: Copper alloy, copper-undercoated, tin-plated (reflow treatment) Wafer: PA 6T, UL94V-0, natural (ivory) Solder tab: Brass, copper-undercoated, tin-plated (reflow treatment)

RoHS compliance This product displays (LF)(SN) on a label. Note: The products listed above are supplied on embossed-tape.

<For reference> As the color identification,

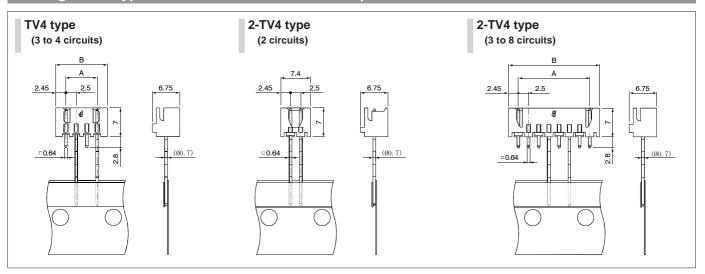
the following alphabet shall be put in the underlined part. For availability, delivery and minimum order quantity, contact JST.

S3B-XH-SM4-<u>oo</u>-TB

(blank)...natural (ivory)

M...green R...red E...blue L...lemon yellow

Through-hole type shrouded header on radial-tape



Circuits	Mode	l No.	Dimensions (mm)		O'ty / hoy	
	TV4	2-TV4	Α	В	Q'ty / box	
2	-	B2B-XH-2-TV4	-	-	1,000	
3	B3B-XH-TV4	B3B-XH-2-TV4	5.0	9.9	1,000	
4	B4B-XH-TV4	B4B-XH-2-TV4	7.5	12.4	500	
5	•	B5B-XH-2-TV4	10.0	14.9	500	
6	-	B6B-XH-2-TV4	12.5	17.4	500	
7	•	B7B-XH-2-TV4	15.0	19.9	500	
8	•	B8B-XH-2-TV4	17.5	22.4	500	

Material and Finish

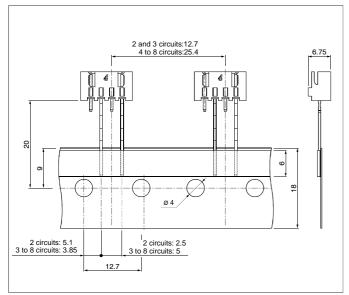
Post: Brass, copper-undercoated, tin-plated (reflow treatment) Wafer: TV4 type/ PA 66, UL94V-0, natural (white) 2-TV4 type/ Glass-filled PA 66, UL94V-0, natural (ivory) RoHS compliance This product displays (LF)(SN) on a label.

<For reference> As the color identification, the following alphabet shall be put in the underlined part. For availability, delivery and minimum order quantity, contact JST.

ex. B2B-XH-2-TV4-oo

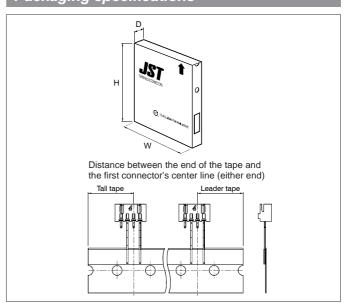
(blank)...natural (TV4 type/white, 2-TV4 type/ivory)
C...black (glass-filled) BK...black R...red E...blue Y...yellow
M...green

Taping specification



Note: Conforms to JIC C 0806 of "Tape packaging of components with unidirectional leads on continuous tapes".

Packaging specifications

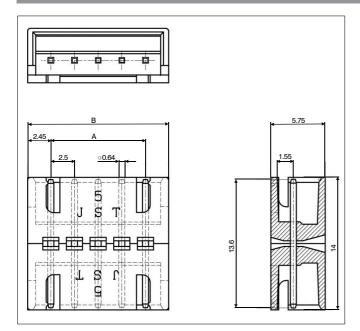


Package type		Flat pack (zigzag folded)	
Distance between folds		24 indexing holes per fold (304.8mm)	
Box size		316(W)X45(D)X330(H)mm	
Distance between the end of the tape and the first connector's center line (either end)		19.05mm	
2,3 circuits		1,000 pcs. / box	
Quantity	4~8 circuits	500 pcs. / box	

Note: Products of different packaging specifications are also available. Contact JST for details.

XH CONNECTOR

Unit for wire-to-wire connection



Circuits	Model No.	Dimensi	Q'ty /	
	Woder No.	A	В	box
2	B2B-XH-TW	2.5	7.4	500
3	B3B-XH-TW	5.0	9.9	500
4	B4B-XH-TW	7.5	12.4	500
5	B5B-XH-TW	10.0	14.9	250
6	B6B-XH-TW	12.5	17.4	250
7	B7B-XH-TW	15.0	19.9	250
8	B8B-XH-TW	17.5	22.4	250
11	B11B-XH-TW	25.0	29.9	100
12	B12B-XH-TW	27.5	32.4	100

Material and Finish

Post: Brass, copper-undercoated, tin-plated (reflow treatment) Wafer: PA 66, UL94V-0, natural (white)

RoHS compliance This product displays (LF)(SN) on a label.